PRODUCT DETAILS



TOILET CUBICLE - PEDESTAL MOUNTED OVERHEAD BRACED (PO)



The PO is an enduring classic, the VW beetle of cubicles. Strong, time tested and economical. The PO cubicle is the lowest cost design in every material used. The PO is found everywhere from Antarctica to Circular Quay. Functional, easy-to-clean with retro appeal. It's a crowd-pleaser.

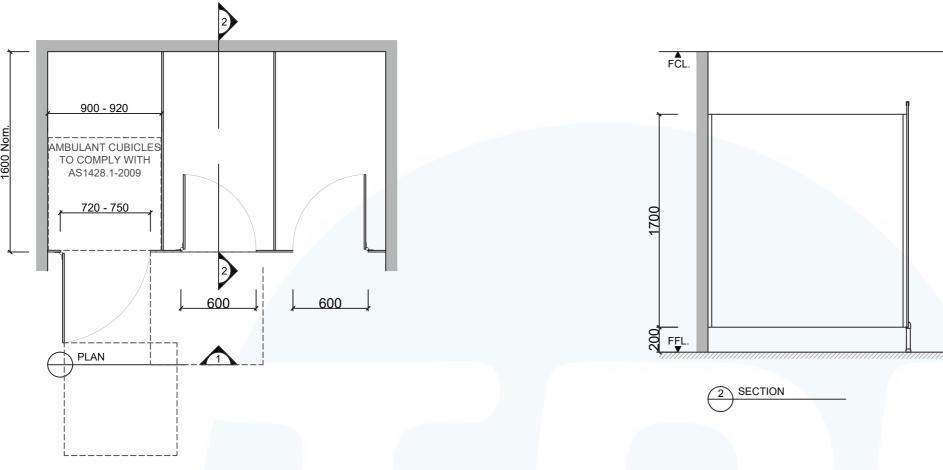
Available as Supply & Install Available as Supply only

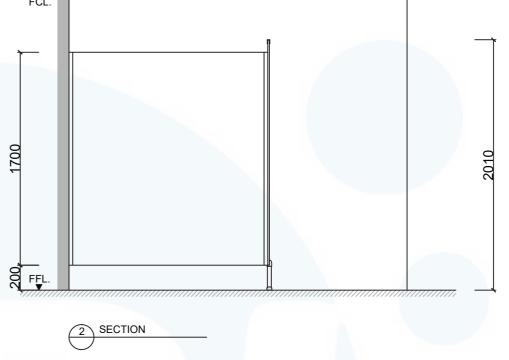
How to Specify TPI's Displayed Configuration

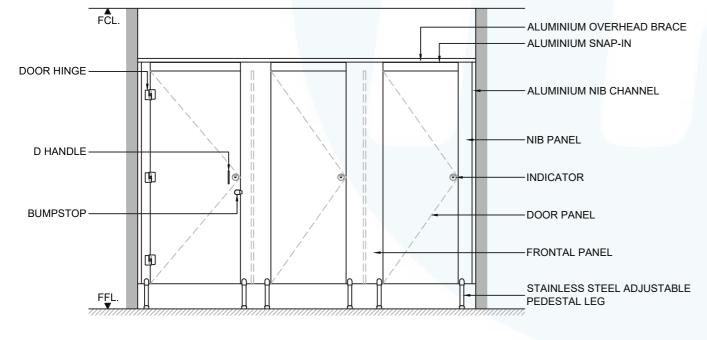
TPI P013CL Pedestal mounted Overhead braced. Pedestal to be 200mm Aluminium Black leg. Door Furniture to be Metlam Xcel Designer series. Aluminium to be Square Black Powdercoated. Screw Fixing.

Additional Information	
Standard Dimensions	Height: 2010mm (standard) Depth: 1600mm nominal Frontal: 180mm minimum (w) for structural integrity Doors: 1700mm (h) x 595mm (w) – 600mm opening Ambulant Doors: 1700 (h) x 720-750mm (w) Floor Clearance: 200mm
Material Options	13mm Compact Laminate 18mm Decorated MR P/Board 33mm Decorated MR P/Board with 18mm divisions 19mm Design Board
Pedestal Legs	100mm Aluminium leg (d 32mm) Standard 200mm Stainless Steel leg (d 32mm). Optional Black Powdercoating
Privacy Edge (optional)	TPI's patented Modulux® Total Privacy Solution for the ultimate in cubicle privacy (available only on 13mm Compact Laminate).
Door Furniture	Metlam® Xcel series (standard) Metlam® Designer Series Black (optional) Novas Pinnacle (optional) Metlam® 300 (optional) Allgood Modric (optional 33mm board only)
Aluminium Profile	Square Clear Anodised Square Powdercoated Round Clear Anodised Round Powdercoated

A: PO Box 383, Condell Park NSW, 2200







1 FRONT ELEVATION

SYSTEM

TPI-PO: PEDESTAL MOUNTED & OVERHEAD BRACED

MATERIAL AVAILABILITY

- 13mm Compact Laminate
 18mm Laminated MR MDF
 32mm Laminated MR MDF
- w/ 18mm Divisions

NOTES:

ALL FIXINGS SCREWS ARE 304 GRADE STAINLESS STEEL

NOT TO SCALE

ALL DIMENSIONS ARE IN
MILLIMETRES.
FIGURED DIMENSIONS ARE
NOMINAL ONLY, DO NOT SCALE
OFF DRAWING. THIS DESIGN IS
COPYRIGHT AND MAY NOT BE
USED WITHOUT THE WRITTEN
PERMISSION OF THE DESIGNER

DRAWING

TPI-PO DETAILED DESIGN

ISSUE / REVISION:

DWG NO.

TPI-PO

02

10.5.16

DATE DRAWN

DRAWN BY PB

APPROVED BY:



